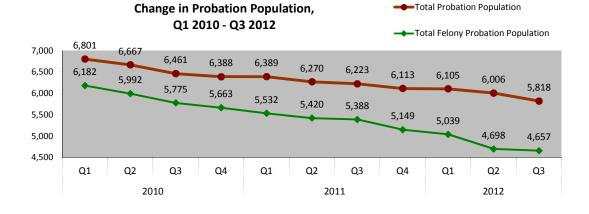


SB 678 Status Report

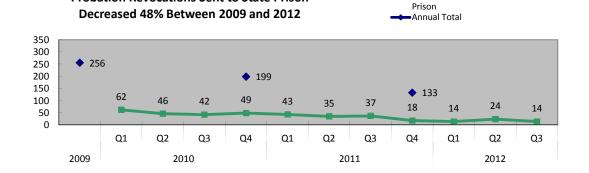
San Francisco Adult Probation Department Q4 2010 - Q3 2012

The California Community Corrections Performance Incentive Act (SB 678), passed in 2009, provides incentives for using evidence-based practices in probation supervision. Funding from the State is provided based on reductions in the number of felony probationers sent to State Prison on revocations.

Fiscal Year		Total Probation Population	Total Felony Probation Population	Number of Revocations Sent to State Prison	Annual Total	Percent Change by Quarter	Percent Change Since 2009
2009					256		
	Q1	6,801	6,182	62			
2010	Q2	6,667	5,992	46		-26%	
2010	Q3	6,461	5,775	42		-9%	
	Q4	6,388	5,663	49	199	17%	-22.3%
	Q1	6,389	5,532	43		-12%	
2011	Q2	6,270	5,420	35		-19%	
2011	Q3	6,223	5,388	37		6%	
	Q4	6,113	5,149	18	133	-51%	-48.0%
2012	Q1	6,105	5,039	14		-22%	
	Q2	6,006	4,698	24		71%	
	Q3	5,818	4,657	14		-42%	



Probation Revocations Sent to State Prison



Number of Revocations Sent to State



Felony Probation Outcomes, Q3 2012

Total Felony Probationers, beginning of Q3 2012:	4698
Total Felony Probationers, end of Q32 2012:	4657

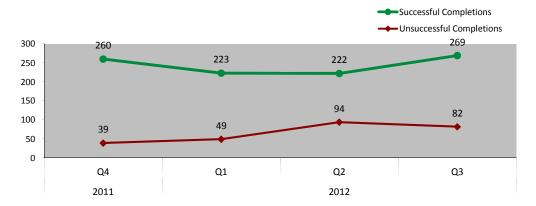
Felony Probation Completions, Q3 2012

Unsuccessful Completions 7% of All Felony Probationers

49
(1% of all Probationers)

Successful Completions 223
(5% of all Probationers)

Successful and Unsuccessful Felony Probation Completions, Q4 2011 - Q3 2012

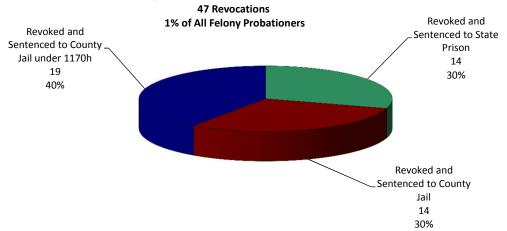


Felony Probation Completions

			% Quarter-to-		
Fiscal Year		% Successful	Quarter Change	% Unsuccessful	Quarter Change
2011	Q4	87%		13%	
2012	Q1	82%	-6%	18%	38%
	Q2	70%	-14%	30%	65%
	03	77%	9%	23%	-21%



Felony Probation Revocations, Q3 2012



Felony Probationers with New Felony Conviction, Q3 2012

