

MIDTOWN PARK APARTMENTS


Mercy Housing

San Francisco Arts Commission Civic Design Review

Conceptual Design / Schematic Design
March 18, 2019






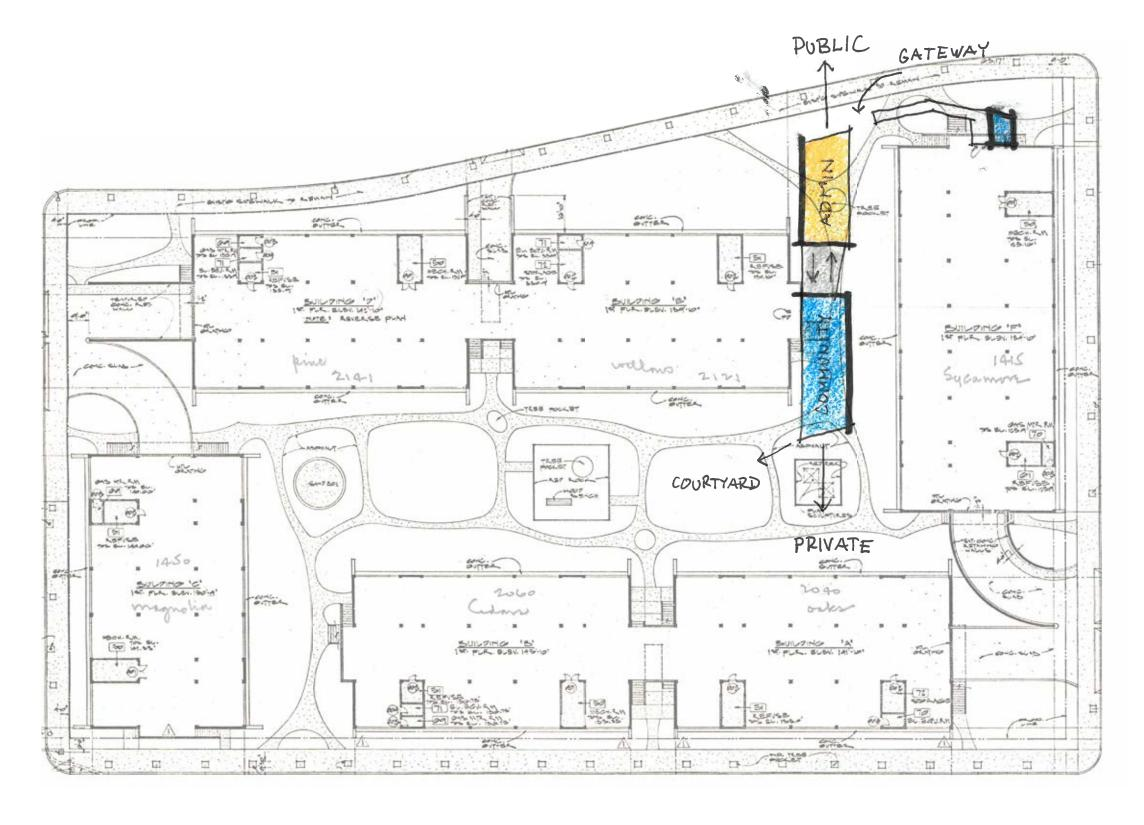


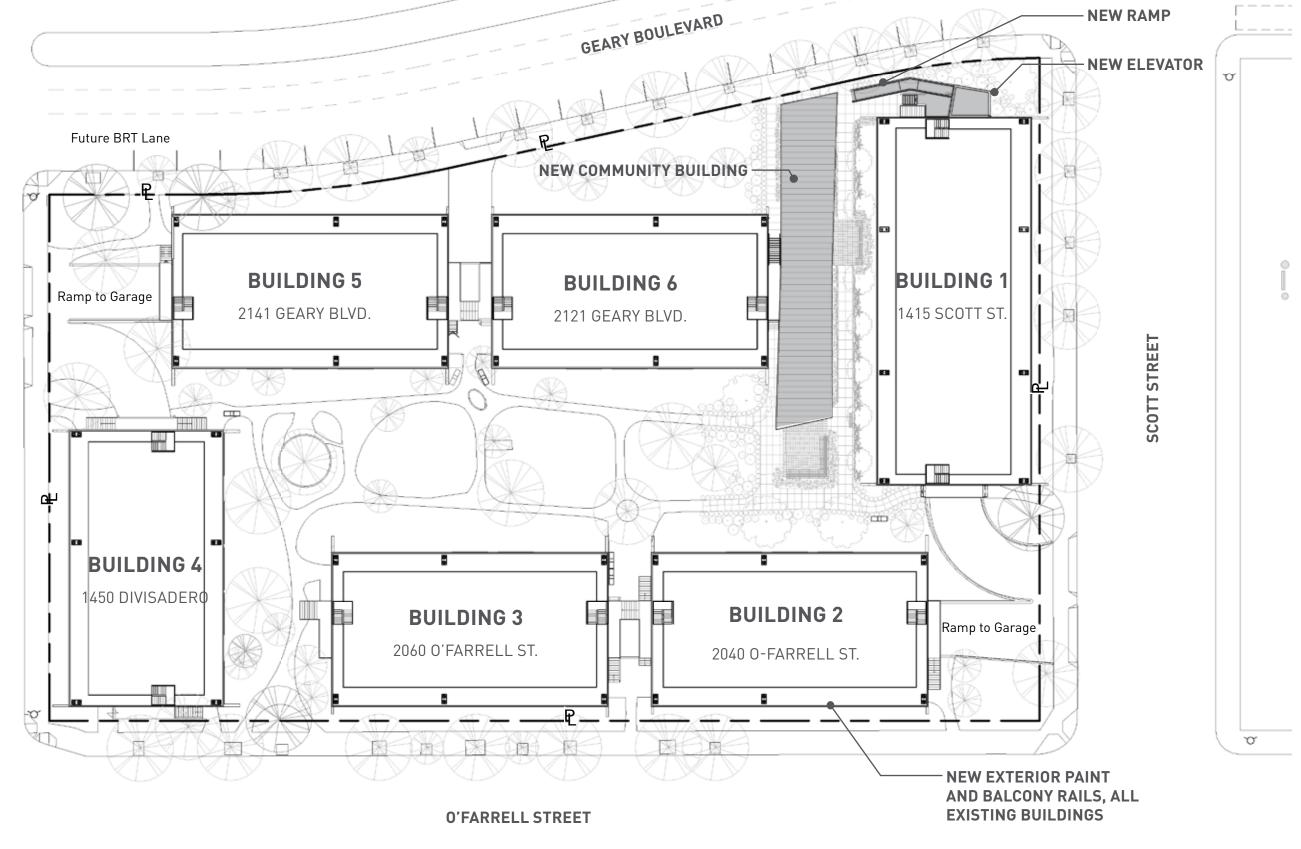






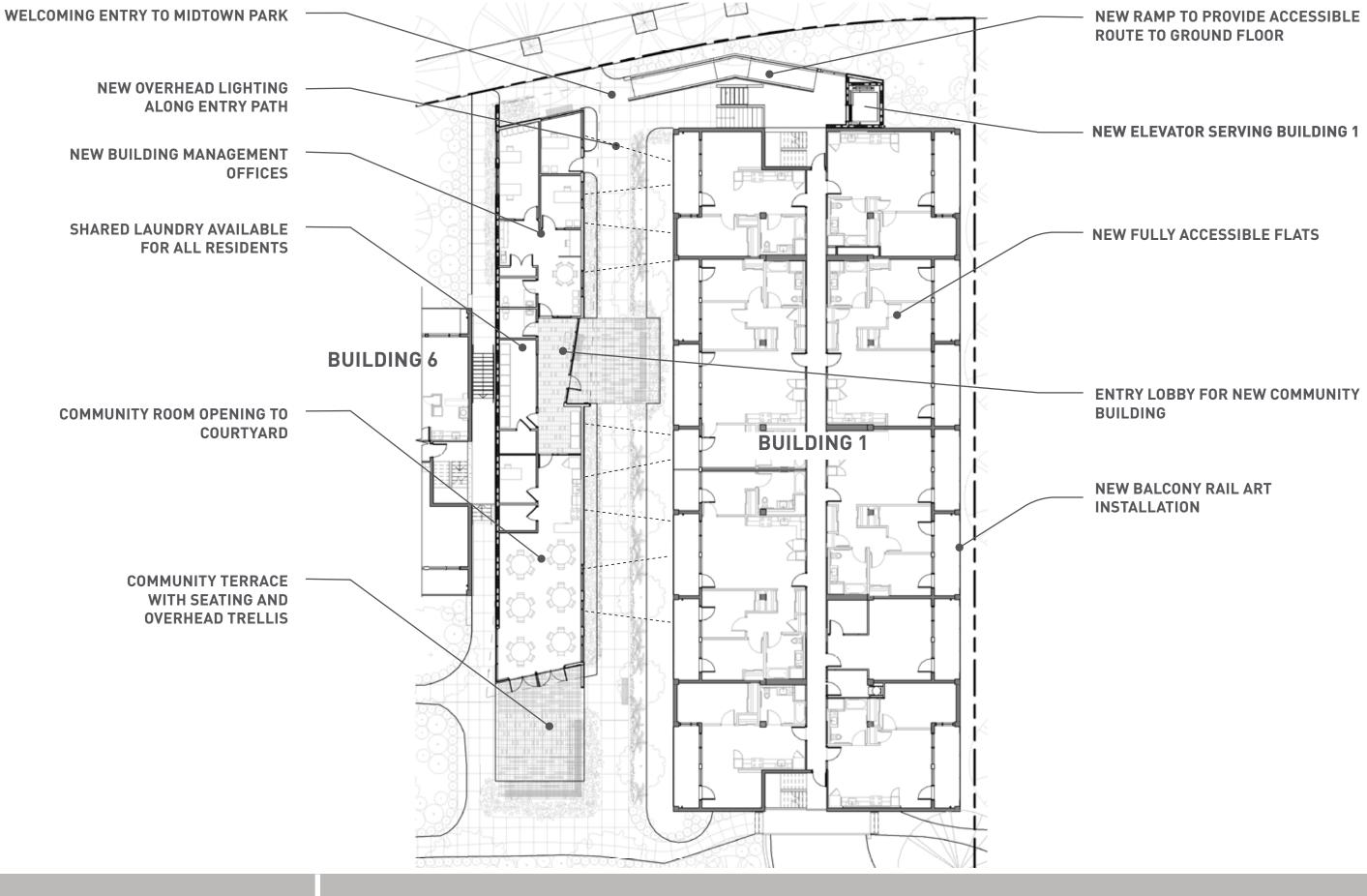
THE COMMUNITY BUILDING ADDITION TO MIDTOWN PARK APARTMENTS PERFORMS LIKE A SPRING, MITIGATING THE TENSIONS INHERENT BETWEEN PUBLIC AND PRIVATE, OLD AND NEW. PROGRAMMATICALLY, THE PROPOSED NEW STRUCTURE REACHES OUTWARD TOWARD THE PUBLIC SPHERE WITH ADMINISTRATIVE SPACES ORIENTED TOWARD GEARY BOULEVARD WHILE REACHING INWARD WITH COMMUNITY SPACE ORIENTED TOWARD AN EXISTING COURTYARD. A BUTTERFLY ROOF EXPRESSES THIS DUAL ENGAGEMENT. OPENING IN OPPOSITE DIRECTIONS TOWARD EACH REALM. ON THE PRIVATE SIDE, GRACIOUS **GLAZING ENGAGES AN EXISTING VERDANT** COURTYARD, THE HEART OF THIS DEVELOPMENT. ON THE PUBLIC SIDE, THE STREET FACING FACADE IS ANGLED TO ENGAGE THE SIDEWALK AND STREET. THE NEW ELEVATOR AND RAMP REINFORCE THIS GESTURE, REACHING TOWARD THE NEW COMMUNITY BUILDING TO DEFINE A GATEWAY TO THE SITE. IN A SIMILAR VEIN, THE PROPOSED INTERVENTION ACTS AS A DYNAMIC COUNTERPOINT TO THE EXISTING BUILDINGS. THE PROPOSED FORMS AND MATERIALS ARE CLEARLY LEGIBLE AS CONTEMPORARY ADDITIONS, ALLOWING THE PURE RATIONALITY OF THE EXISTING BUILDINGS TO REMAIN INTACT WHILE COEXISTING WITH THE NEW CONSTRUCTION.







DIVISADERO STREET







OVERHEAD WOOD TRELLIS



BUILT-IN WOOD BENCH WITH BACK



BENCH AT ENTRY



CONCRETE UNIT PAVER



BIKE RACK

PLANTER POT













MAIDENHAIR TREE GINKGO BILOBA 'AUTUMN GOLD'



MADRONE ARBUTUS MENZIESII



FERN TREE DICKSONIA ANTARCTICA



CORAL BARK JAPANESE MAPLE ACER PALMATUM'SANGO KAKU'



FLOWERING MAPLE ABUTILON SOUVENIR DE BONN



BUSH ANEMONE CARPENTERIA CALIFORNICA



JAPANESE PITTOSPORUM PITTOSPORUM TOBIRA



HUCKLEBERRY VACCINIUM OVATUM



COMMON MANZANITA ARCTOSTAPHYLOS MANZANITA



WESTERN SWORD FERN POLYSTICHUM MUNITUM



BLUE EYED GRASS SISYRINCHIUM BELLUM



LINDHEIMER'S BEEBLOSSOM GAURA LINDHEIMERI



DIETES BICOLOR FORTNIGHT LILY



PURPLE NEEDLEGRASS NASSELLA PULCHRA



STAR JASMINE TRACHELOSPERMUM JASMINOIDES



FOOTHILL SEDGE CAREX TUMULICOLA

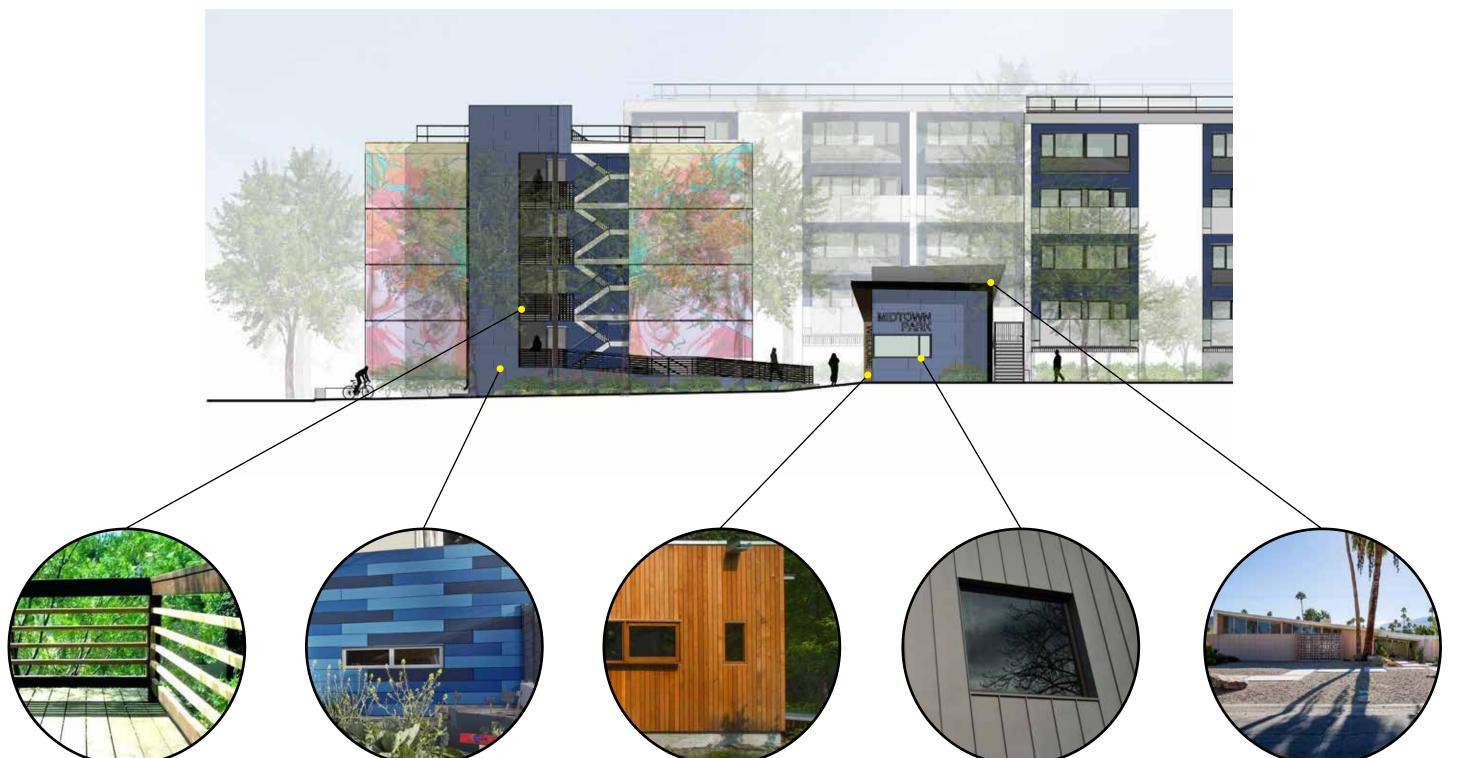


ERIGERON GLAUCUS BEACH ASTER



COMMON YARROW ACHILLEA MILLEFOLIUM

MILLER COMPANY landscape architects



T&G WOOD WALL AND SOFFIT

HORIZONTAL WOOD

SLAT RAILING

METAL PANEL CLADDING

BUTTERFLY ROOF FORM

DARK BRONZE

ALUMINUM WINDOW

